KS9800

Multi-picture splicing processor(11.5U)

Version: v3.1 Release date: February 2022



Specification



400 159 0808

Web:www.kystar.com.cn



TEL

0



Professional Ultra HD Video Display Control system integrated solution and service provider

Overview

The KS9800 Great Wall series multi-screen splicer is a professional video processing and control device. It is a pure hardware FPGA design architecture. All the boards of the product adopt a modular design. The input and output slots can be mixed. All card slots can be fully used. There are many kinds of equipment. The size and specification can meet the application requirements of different projects. This series is a splicing controller specially designed for large screen, projection, LCD and other equipment.



Features

- 1. Multi-screen display, enhanced board single output port can realize 24 screens simultaneously display (standard configuration is 8 screens), the screen can be displayed across the output port, support any overlay, any size setting.
- Can be equipped with 4K@60Hz module, support DP1.2, HDMI2.0 input, resolution maximum support 4096×2160@60Hz or 7680×1080@60Hz.
- 3. Software control, users can directly connect through the host computer software or local area network control, while supporting B/S architecture, users can use a browser to access the device through the local area network or the Internet for management.(B/S architecture is optional)
- KFS multi-machine synchronization technology, when multiple external Kommander servers are connected, frame synchronization is achieved, and point-to-point full frame synchronization display of 16K and above screens can be achieved.
- 5. Group screen management, the device supports eight groups of screen management, and the resolution of the corresponding output port of each group of screens can be set separately to meet the mixed control of multiple display terminals in special-shaped screens and complex scenes.
- Super Resolution zoom technology, video compensation processing algorithm, no size limitation for picture reduction, and retain image details, reduce the out-of-focus phenomenon after the picture is magnified multiple times.
- 7. CrossInt splicing processing technology can effectively prevent splicing misalignment and out of synchronization.
- 8. Multi-machine cascading, multiple devices can be cascade spliced through the synchronization card.(Synchronization control card is optional)
- 9. Input character superposition function, embed characters in each input signal, mark the input signal, and

Beijing KYSTAR Technology Co., Ltd. Address: 14th Floor, Jintai Fudi Building, Haidian District, Beijing tel: 400-159-0808

display the embedded signal while displaying the input signal on the screen.(An enhanced card is required)

- 10. OSD graphic overlay function, you can overlay text or pictures on the video image through the client software, you can set the font size and overlay position.(An enhanced card is required)
- Basemap capture function, which can intercept the current output image and save it to the device. A single
 machine can save up to 15 4K×2K basemaps, and can combine multiple basemaps.(An enhanced card is
 required)
- 12. Mode calling function, the user can preset multiple display layout plans, can be called with one key when using, and supports up to 200 modes.
- 13. Mobile terminal management function, which can perform parameter setting and signal management on the device through the mobile terminal device APP software, and supports Android, IOS and Windows systems.
- 14. Seamless switching function, there is no black screen, no flickering, and no jamming during the signal switching or mode calling of the screen.
- 15. EDID management function, by changing the device EDID information, the user can set the input resolution of the device.

Port specifications



| Input port | | |
|--------------|----------|---|
| Туре | Quantity | specification |
| DVI-D (24+1) | 90max | \cdot The maximum resolution is 2048×1152@60Hz, and |
| | | customized resolution is supported |
| | | \cdot compatible with HDMI1.3 and below |
| SDI (BNC) | | ·Support the standard: SMPTE 259M SD-SDI 270 Mbit/s 480i, |
| | | 576i |
| | | SMPTE 292M HD-SDI 1.485 Gbit/s 720p, 1080i |
| | | SMPTE 424M 3G-SDI 2.970 Gbit/s 1080p |
| CVBS (BNC) | | ·NTSC/PAL adaptive, supports 3D comb filter |
| VGA (D-Sub) | | · Maximum supported resolution is 1920×1200@60Hz |
| | | (UXGA) |
| | | · Signal level: R, G, B, Hsync, Vsync:0 to1Vpp±3dB (0.7V |
| | | Video+ 0.3V Sync) 75 ohm; Black level: 300mV Sync-tip: 0V |
| HDMI1.4a | | ·1.4a supports a maximum resolution of 4096x1152@60Hz or |
| (Type A) | | 4096×2160@30Hz, and supports custom resolution |
| | | ·1.4 The following version supports a maximum resolution of |
| | | 2048 x 1152@60Hz, and supports custom resolutions |
| HDMI2.0 | 30max | ·HDMI2.0 supports a maximum resolution of 4096 x |
| | _ | 2160@60Hz or 7680 x 1080@60Hz, and supports custom |
| | | resolution with a horizontal width of up to 8000 points and a |
| | | height of up to 4000 points |
| DP1.2 | | DP1.2 supports a maximum resolution of 4096 x 2160@60Hz |

| or 7680 x 1080@60Hz, and supports a customized resolution |
|--|
| with a horizontal width of up to 8000 points and a height of |
| up to 4000 points |

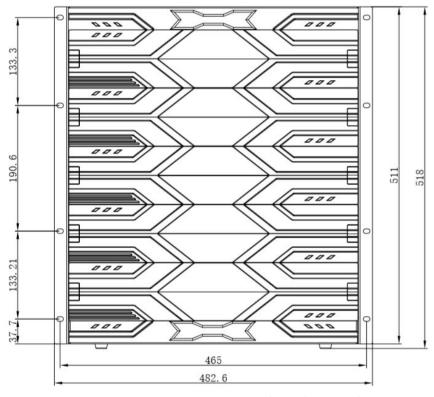
| Output port | | |
|--------------|----------|---|
| type | Quantity | specification |
| DVI-D (24+1) | | · The maximum resolution is 2048×1152@60Hz, and |
| | 90max | customized resolution is supported. The maximum width is |
| | | 4000 and the maximum is 4000 |
| HDMI2.0 | | ·HDMI2.0 supports a maximum resolution of 4096 x |
| (4K@60Hz) | | 2160@60Hz or 7680 x 1080@60Hz, and supports custom |
| | 15max | resolution with a horizontal width of up to 8000 points and a |
| | | height of up to 4000 points |
| DP1.2 | | ·DP1.2 supports a maximum resolution of 4096×2160@60Hz |
| (4K@60Hz) | | or 7680×1080@60Hz, and supports custom resolution with a |
| | | maximum horizontal width of 8000 points and a maximum |
| | | height of 4000 points |
| LAN | | \cdot Four LAN ports per card for data transmission to the |
| | 180max | receiving card, |
| | | \cdot The maximum load of single network port is 650,000 pixels, |
| | | the maximum width is 4000 and the maximum is 4000 |
| | | \cdot The maximum load of a single card is 2.45 million pixels, the |
| | | maximum width is 4000 and the maximum is 4000 |

| Monitoring port | | |
|-----------------|----------|--|
| Туре | Quantity | specification |
| DVI-D | 2 | ·Each port monitors 36 inputs, supports a total of 72 inputs |
| RJ45port | 1 | ·Used to display images on mobile APP and PC software |

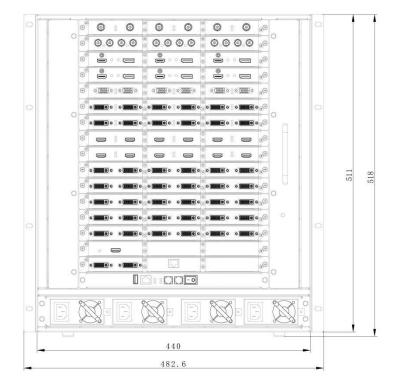
| Control port | | |
|---------------|----------|--|
| Туре | Quantity | specification |
| RJ11 (RS-232) | 2 | Data transmission rate is 4800, 9600, 19200, 38400, 57600, |
| | | 115200 (BT) |
| RJ-45 | 1 | 100M |

| Machine specification | | |
|---------------------------|---------------------------|--|
| Input power | 100-240V AC~50/60Hz 6.6A | |
| Operating temperature | 0-45℃ | |
| Dimensions | 482.6×360.7×518mm (L×W×H) | |
| net weight | 31KG | |
| Machine power consumption | 400W | |

Attachment: Equipment size drawing

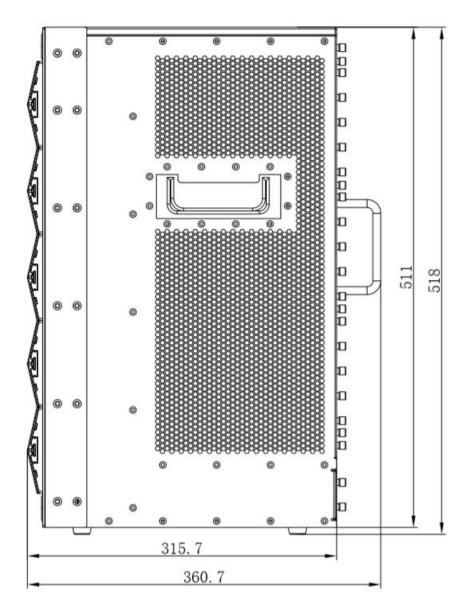


Front panel dimension drawing



Rear panel dimension drawing

Beijing KYSTAR Technology Co., Ltd. Address: 14th Floor, Jintai Fudi Building, Haidian District, Beijing tel: 400-159-0808



Side dimension drawing